# PARENT PORTAL

YOUR CONNECTION TO THE CLASSROOM WITH ANYTIME, ANYWHERE ACCESS!

## How do I get access to my child's information?

STEP 1 STEP 2 STEP

<b>*</b>	A	n onl	ine res	sourc	e for pa	rents		
Gwinnett Count							ommunication and	
COUNTY your child's aca order to receive	parents in their idemic progres portal access	child's educ s and curren please com	ation. The Pa t attendance. plete this for	irent Portal a It also allow n and return	allows online, time is you to update s	ely, and secure a some information		
Information t	o be Comple	eted by Bir	th Parent or	Legal Gua	ardian Only (P	lease Print Cle	early)	
Date:	School:							
PARENT NAME:								
	First		MI			Last		
Address:	Street Address						Apartment/Unit #	
-	Cey					State	ZIP Code	
Home Phone_(	)		Alternat	te Phone:	( )			
mail Address: Please print o	dearly in							
he blocks, Email addresses are restricted o (C) characters. Please submit the same mail address for all children enrolled in			2 2 2	2 2 2				
winnett County Public Schools.								
ransferred to my compute information may be used t	er, or destroy	the docum	entation ger			derstand my co		
ransferred to my compute nformation may be used to signed:	er, or destroy for district co	the docum	entation ger	nerated from	m this site. I un	Date:	entact	
ransferred to my compute information may be used to signed:  Check here if you are in	er, or destroy for district co	the docum mmunication	entation ger	on from the s	m this site. I un	Date:	entact	
ransferred to my compute information may be used to Signed:	er, or destroy for district co	the docum mmunication	entation ger on.	on from the s	m this site. I un	Date:	at this email	
ransferred to my compute information may be used to signed:  Check here if you are in	er, or destroy for district co	the docum mmunication	entation ger	on from the s	chool system (e-	Date:newsletter, etc.):	entact  at this email  Enter information only for the child(ren) who are attending the same school as entered	
ransferred to my compute information may be used to Signed:	er, or destroy for district co	the docum mmunication	entation ger	on from the s	chool system (e-	Date:newsletter, etc.):	at this email  Enter information only for the child(ren) who are attending the series school as entered above.	
ransferred to my compute information may be used to signed:	er, or destroy for district co	the docum mmunication	entation ger	on from the s	chool system (e-	Date:newsletter, etc.):	Enter information only for the children who are attending the served above.  It is necessary to complete a separate form for	
ransferred to my compute information may be used to signed:	er, or destroy for district co	the docum mmunication	entation ger	on from the s	chool system (e-	Date:newsletter, etc.):	et this email  Enter information only for the children who are attending the same school as entered above.  It is necessary to complete a	
ransferred to my compute information may be used to signed:	er, or destroy for district co	the docum mmunication	entation ger	on from the s  ormation Student Date of Birth	chool system (e-	Date:newsletter, etc.):	at this email  Enter information only for the children) who are children who are school as entered above. See the complete as	
ransferred to my comput normation may be used 1 bigged:  Check there if you are in address.	er, or destroy for district co	the docum mmunication	entation ger on.  Student Information  Grade  Official Us	on from the sometion Student Date of Birth	m this site. I un ichool system (e- Student ID (if known)	Date:newsletter, etc.):	at this email  Enter information only for the children) who are children who are school as entered above. See the complete as	
ransferred to my compute formation may be used to great the formation may be used to great the formation may be used to great the formation formation for the formation for the formation for the formation formation for the fo	er, or destroy for district co	the docum mmunication elving addition tial, last)	entation ger on.  Inal informatic Student Info Grade  Official U: Applicati	on from the sometion Student Date of Birth	m this site. I un ichool system (e- Student ID (if known)	Date:newsletter, etc.):	at this email  Enter information only for the children) who are children who are school as entered above. See the complete as	
address.	er, or destroy for district co	the docum mmunication elving addition tial, last)	ontation geson.  Inal information  Student Info  Grade  Official U: Application (in the property)  Application (in the property)  Application (in the property)	on from the s ormation Student Date of Birth	m this site. I un ichool system (e- Student ID (if known)	Date:	at this email  Crear information only for the collection of the co	

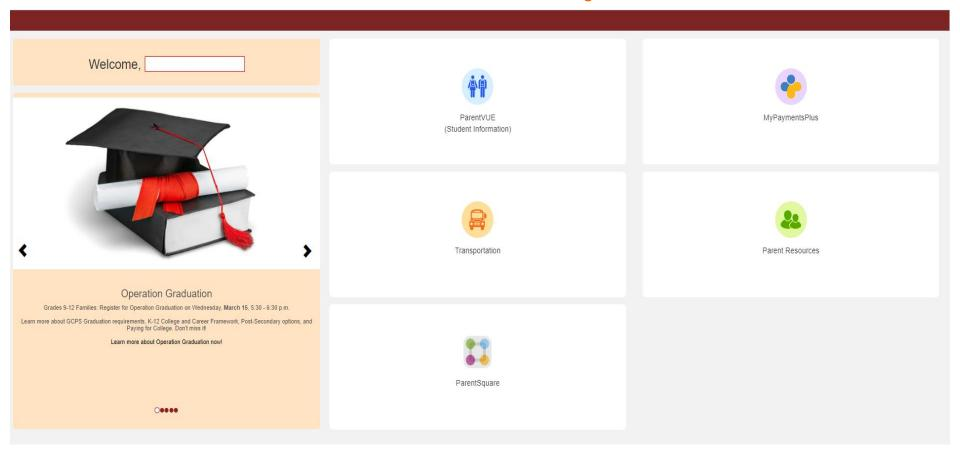
#### How do I sign up?

Complete the registration form available at your child's school or online. In order to verify your identity, you must return this form in person or contact your local school to set up a virtual meeting. Your email address will serve as your user ID. You will receive an email with the URL for the Parent Portal and directions for activating your account. You will create a password during the online registration and will have the option to log into your new account.

# STEP 3

PORTAL LOG-IN  PARENT PORTAL INFORMATION
User ID
Password
Forgot username/password?
LOGIN

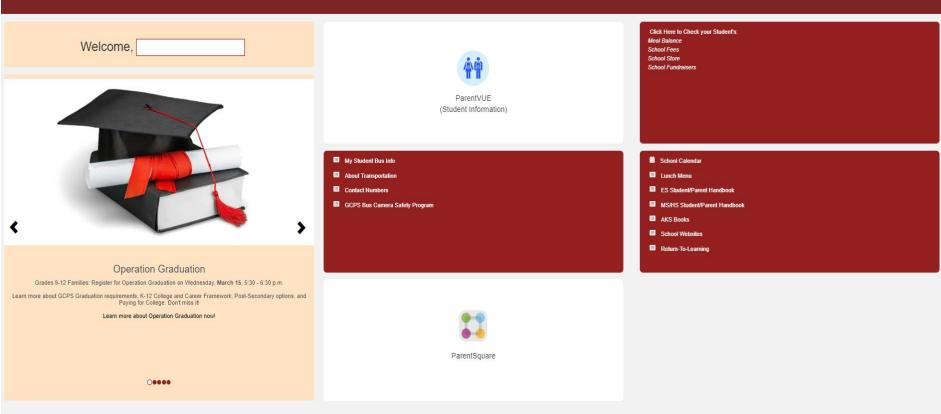
# What can I do with my Portal?



### **Easy Access to Local School & District Information**

International Families español 한국어 Tieng Viet 中文 français > Welcome, Account Maintenance Log Out

Click Here to Check your Student's:
Meal Balance
School Fees
School Fees

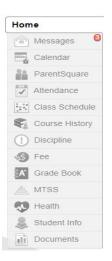


## ParentVUE & ParentSquare: What's the difference?



ParentVUE allows you to see **YOUR** students unique information!







ParentSquare is the new school-to-home communication platform!

ParentSquare provides a safe way for district administrators, school principals, teachers, staff, and parents to receive and send information:

- Smart Alerts: Get district and school-wide announcements at your fingertips!
- Two-Way Communication: Send and receive real-time messages directly with teachers and administrators.
- Translation: Send and receive messages and communications in your preferred language.

## Two Ways to Log-in to YOUR ParentVue Account

### THROUGH THE WEB

Log in from the Collins Hill High School website: collinshill.org

#### OR

>Log in from the Gwinnett County Public School website: gcpsk12.org

### THROUGH YOUR MOBILE APP

>Download ParentVue app on your phone

Google Play for Android

#### OR

>App Store for Apple

## Web Log-in



## \*Mobile App

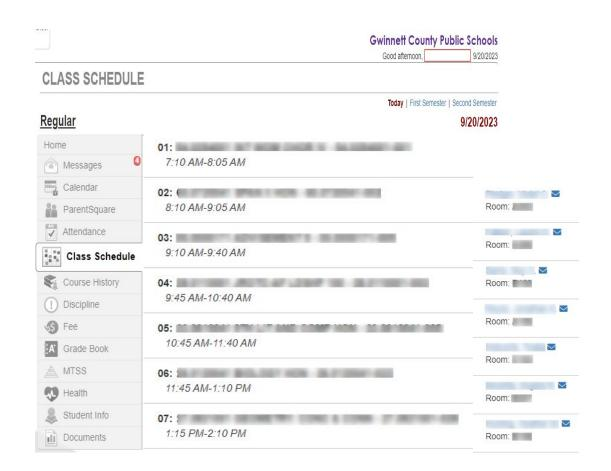


How do I log-in?
Use your Parent Portal login
(email) and password to log in
to ParentVUE.

The ParentVUE mobile app is available in Google Play for Android devices and the App Store for Apple (iOS) devices.

\*we recommended this log-in version

### View YOUR Child's Class Schedule & Email Teachers From Here!




You can see **YOUR** students class schedule with specific class times!

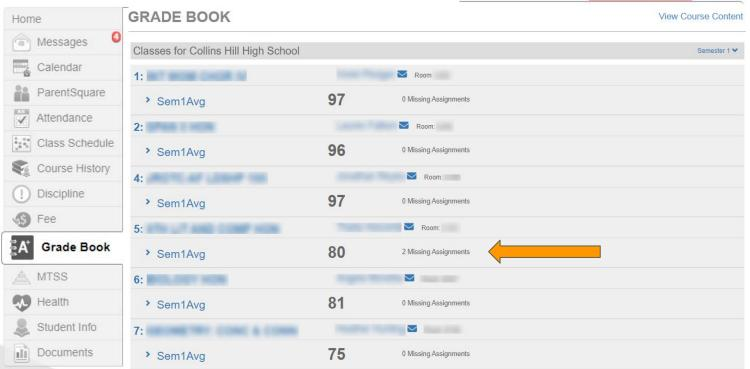
### TIP:

It's a good idea to double check your child's class schedule BEFORE scheduling a doctor's appointment during the school day to avoid missing crucial content.

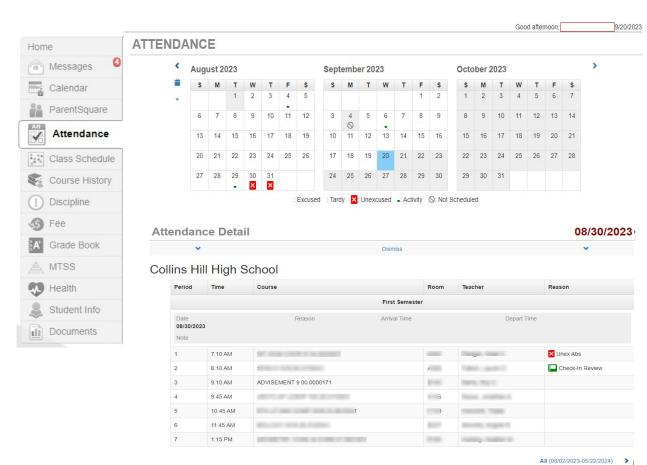
### **Secure Access to YOUR Child's Grades!**



# Good afternoon, 9/20/2023

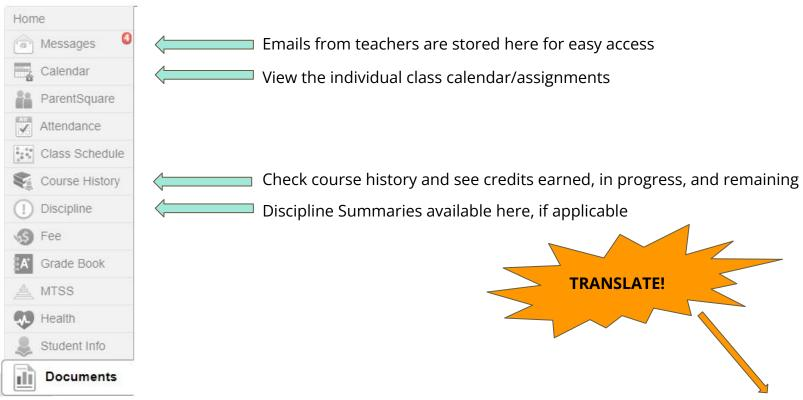


### **Check YOUR Child's Class Attendance in Real-Time!**




See a symbol on a particular day? Click on it to see the details below.

### Other Secure Information Available About YOUR Student



## **Need Parent Portal Support?**



#### **Parent Portal Support Appointments**

We will be holding appointments for parents who:

- need to sign up for parent portal
- need to update their email address with the school
- need help navigating parent portal
- need help accessing parent portal

\*\*Appointments are required - unfortunately, we will not be able to accommodate walk-in appointments.

To schedule an appointment, please sign up here:

https://jessica-rodriguez.youcanbook.me

